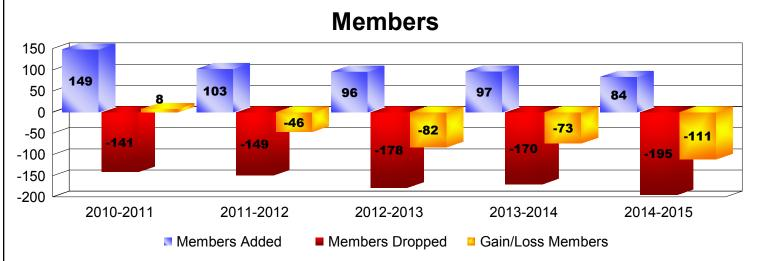
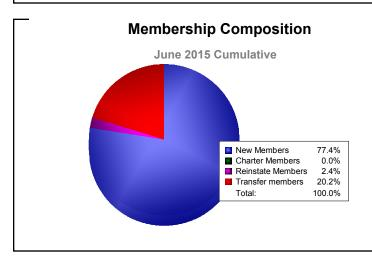
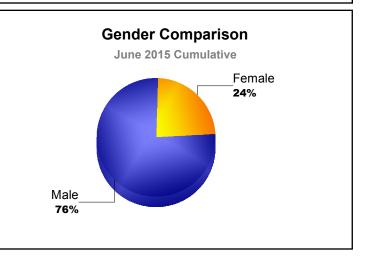
District 14 P

Year	New Clubs	Dropped Clubs	Gain/ Loss Clubs	New Members	Charter Members	Reinstate Members	Transfer Members	Total Member Added	Total Members Dropped	Gain/ Loss Members
2010-2011	0	-1	-1	132	0	5	12	149	-141	8
2011-2012	0	0	0	97	0	3	3	103	-149	-46
2012-2013	0	0	0	80	0	11	5	96	-178	-82
2013-2014	0	-1	-1	72	2	4	19	97	-170	-73
2014-2015	0	-2	-2	65	0	2	17	84	-195	-111
Average	0	-1	-1	89	0	5	11	106	-167	-61
-0 -0.4 -0.8 -1.2 -1.6 -2	1	-1						-1	-2 -2	
2010-2011)11	2011-2012		2012-2013 Dropped Clubs		2013-2014 Gain/Loss Clubs		2014-2015	







MBR0065